**L-VIS Touch Panel** 

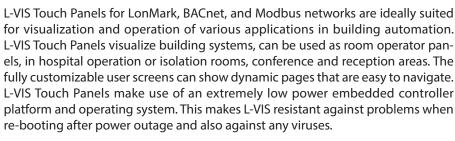
✓ BACnet ✓ Modbus M-Bus **CEA-709** 

#### LVIS-3ME7-Gx/3ME12-Ax/3ME15-Ax/3ME15-Gx ✓ OPC

Datasheet #89033402

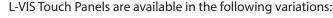
KNX





L-VIS impresses with its timeless design, harmonic integration into modern and historical architecture, and with its extremely user friendly concept. The shallow installation depth and low thermal power loss allow mounting in almost any location.

# **Different Sizes**



LVIS-3ME7-Gx	7"Touch Display	800 x 480	262 144 colors	
	Frameless glass front and capacitive touch			
LVIS-3ME12-Ax	12.1"Touch Display	800 x 600	262 144 colors	
	Aluminum frame with anodized finish			
LVIS-3ME15-Ax	15"Touch Display	1024 x 768	262 144 colors	
	Alumnium frame with anodized finish			
LVIS-3ME15-Gx	15"Touch Display	1024 x 768	262 144 colors	
	Frameless glass front and capacitive touch			

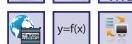
















## **Dynamic Graphical Pages**

The graphical pages may consist of multiple dynamic graphical controls that show the current plant status in real time. It is also possible to access decentralized schedules, alarm servers, or trends. The graphical projects are designed with the L-VIS/L-WEB configuration tool free of charge. Without any know-how in HTML or Java, user specific graphical pages can be created. Dynamic information is shown through value or text controls, changing symbols, bar charts, trend views, alarm and event lists, or schedule controls. The L-VIS/L-WEB configuration tool allows for using most of the pixel graphic formats (GIF, JPG, BMP, TIFF, PNG, MNG, ICO), vector graphics (SVG) and alpha blending.

### **Playback of Audio Files and Streams**

The L-VIS Touch Panel supports the playback of stereo MP3, WAV, and MP3 streams (for example webradio). The playback will be started or stopped by the respective action object. The action object is linked to one of the available audio files or to the URL of an MP3 stream. When accessing a playback via LWEB-802 or LWEB-803, it will be executed locally on the client.

## **Automatic Page Generation**

Pages including data point names and values, alarm views, schedules, or trends can be created automatically by the L-VIS/L-WEB configuration tool. This significantly reduces engineering time and cost.

## **Connectivity and Data Points**

The L-VIS Touch Panels support connectivity to LonMark Systems and BACnet networks. In addition, the Touch Panels provide communication to Modbus either as Master or Slave. For this purpose, Modbus TCP is supported exclusively and Modbus RTU is available via the RS-485 terminal.

L-VIS Touch Panels communicate with LonMark Systems via IP-852 (Ethernet/IP) or TP/FT-10 channels. The integrated remote network interface (Ethernet/IP) provides remote access to the TP/FT-10 channel for configuration, service and maintenance purposes.

### **L-VIS Touch Panel**

# LVIS-3ME7-Gx/3ME12-Ax/3ME15-Ax/3ME15-Gx

In addition, the L-VIS Touch Panels provide connectivity to Modbus TCP via Ethernet/IP.

BACnet networks are connected via BACnet/IP or BACnet MS/TP. The L-VIS Touch Panels implement the BACnet Building Controller (B-BC) profile. They include a fully featured built-in BACnet/IP to MS/TP router with BBMD (BACnet Broadcast Management Device) and slave proxy functionality.

Math objects can calculate any kind of formula using data points available on the device. The resulting data point value can then be either shown on the page or provided via an output Network Variable. Network Variables are automatically mapped to OPC data points that can be accessed via Web services.

The L-VIS devices are equipped with two Ethernet ports. It can either be configured to use the internal switch to interconnect the two ports or every port is configured to work in a separate IP network.

When the Ethernet ports are configured for two separate IP networks, one port can be connected for instance to a WAN (Wide Area Network) with enabled network security (HTTPS) while the second port can be configure to be connected to an insecure network (LAN) where the standard building automation protocols like BACnet/IP, LON/IP, or Modbus TCP are present. These devices also feature firewall functionality of course to isolate particular protocols or services between the ports.

Using the internal switch, a daisy chained line topology of up to 20 devices can be built, which reduces costs for network installation. The IP switch also allow the setup of a redundant Ethernet installation (ring topology), which increases reliability. The redundant Ethernet topology is enabled by the Rapid Spanning Tree Protocol (RSTP), which is supported by most managed switches.

The L-VIS devices provide fully featured AST™ functionality (Alarming, Scheduling, and Trending) and can be integrated perfectly into the L-WEB Building Management System.

#### **Features**

- · High resolution TFT touch display with dimmable backlight
- Anodized aluminum front frame or frameless glass front and capacitive touch (LVIS-3ME7-Gx/LVIS-3ME15-Gx)
- Flush-mounting in combination with the mounting frame
- · Stores customized graphical pages
- Visualization of customized graphical pages through built-in touch panel, LWEB-900 (building management), and LWEB-802/803
- Device configuration and graphical page creation with the L-VIS/L-WEB configuration tool free of charge
- Supports all popular graphic file formats such as GIF, JPG, BMP, TIFF, PNG, MNG, ICO
- · Support of SVG vector graphics
- · Supports alpha blending
- Supports popular font types such as TrueType, Type-1, BDF, PCF, and OTF
- · Supports Unicode text
- Built-in OPC UA and OPC XML-DA server
- Built-in OPC XML-DA client
- Dual switched or separated Ethernet ports
- Alarming, Scheduling, and Trending (AST™)
- · Event-driven e-mail notification
- Math objects to execute mathematical operations on data points

- Compliant with CEA-709, CEA-852, and ISO/IEC 14908 Standard (LonMark System)
- Supports CEA-709 TP/FT-10 or IP-852 (Ethernet/IP)
- Support of dynamically created network variables or static network variables
- Support of user-defined NVs (UNVTs) and Configuration Properties (SCPTs, UCPTs)
- · Remote Network Interface (RNI) with 2 MNI devices
- Compliant with ANSI/ASHRAE-135-2012 and ISO 16484-5:2012 standard
- Supports BACnet MS/TP and BACnet/IP
- BACnet Client Function (Write Property, Read Property, COV Subscription)
- BACnet Client Configuration with configuration tool (scan and EDE import)
- B-BC (BACnet Building Controller)
- Integrated BACnet/IP to BACnet MS/TP Router
- BBMD (BACnet Broadcast Management Device)
- Modbus TCP and Modbus RTU (Master or Slave)
- Integrated web server for device configuration and monitoring data points
- Access to network statistics
- Configurable via Ethernet/IP or TP/FT-10
- · Playback of audio files and streams
- Supports WLAN through LWLAN-800 Interface

L-DALI

# LVIS-3ME7-Gx/3ME12-Ax/3ME15-Ax/3ME15-Gx

Туре	LVIS-3ME7-Gx	LVIS-3ME12-Ax	LVIS-3ME15-xx	
Screen size	7" (178 mm)	12.1" (307 mm)	15" (381 mm)	
Dimensions (mm)	223.5 x 162 x 65 (L x W x H), DIM035	329 x 268.3 x 65 (L x W x H), DIM002	394 x 318 x 65 (L x W x H), DIM00	
Dimensions cut-out (mm)	195 x 143 x 61 (LxWxH)	300 x 250 x 61 (LxWxH)	355 x 295 x 61 (LxWxH)	
Display resolution	800 x 480, 262 144 colors	800 x 600, 262 144 colors	1024x 768, 262 144 colors	
Interfaces	2 x Ethernet (100Base-T), Switch, OPC UA (server) and OPC XML-DA (server, client), LonMark IP-852, BACnet/IP, Modbus TCP (Master or Slave), HTTP, FTP, HTTPS, SMTP, NTP, VNC  1 x TP/FT-10  1 x RS-485 (ANSI TIA/EIA-485): BACnet MS/TP or Modbus RTU (Master or Slave)  2 x Digital Input  1 x Digital interface for up to 4 L-TEMP1 sensors  2 x USB-A: WLAN (needs LWLAN-800)  1 x USB-B (PC), speaker, audio output			
Remote Network Interface	1 RNI with 2 MNI devices			
Power supply	24 V DC ±10 %, 2.5 W, backlight on: 5 W	24 V DC ±10 %, 3 W, backlight on: 9.3 W or 85-240 V AC, 5.4 W @110 V, 5.9 W @230 V backlight on: 11.3 W @110 V, 13.3 W @230 V	24 V DC ±10 %, 4.2 W, backlight on: 9.4 W or 85-240 V AC, 5.6 W @110 V, 7 W @230 V, backlight on: 11.3 W @110 V, 13.3 W @230 V	
Operating conditions	+10 °C to 40 °C, 10-90 % RH @ 50 °C			
Degree of protection	Front: IP54 / back: IP10			
Tools	L-VIS/L-WEB Configurator			
Resource limits				
OPC data points	10 000			
Modbus data points	2000			
VNC clients	16			
Network variables (NVs)	1 000			
Alias NVs	1 000			
Address table entries	524 (non-ECS mode: 15)			
LonMark Calendars	1 (25 calendar patterns)			
LonMark Schedulers	100			
LonMark Alarm Servers	1			
BACnet server objects	512			
BACnet calendar objects	25			
BACnet scheduler objects	100 (64 data points per object)	)		
BACnet notification classes	32	,		
E-mail templates	100			
Math objects	2000			
Alarm logs	100			
Trend logs	512 (4000 000 entries, ≈ 60 ME	3)		
Total trended data points	512 (4000 000 CHILICS, ~ 00 MIL	-1		
Connections (Local/Global)	2000/250			
Co. III Cocai, Giobai)	2000,230			

**L-VIS Touch Panel** 

Gateways

# LVIS-3ME7-Gx/3ME12-Ax/3ME15-Ax/3ME15-Gx

Order number	Product description
LVIS-3ME7-G1	CEA-709, BACnet, and Modbus Touch Panel 7", frameless glass front and capacitive touch, silver
LVIS-3ME7-G2	CEA-709, BACnet, and Modbus Touch Panel 7", frameless glass front and capacitive touch, black
LVIS-3ME12-A1	CEA-709, BACnet, and Modbus Touch Panel 12.1", aluminum frame with anodized finish
LVIS-3ME15-A1	CEA-709, BACnet, and Modbus Touch Panel 15", aluminum frame with anodized finish
LVIS-3ME15-G1	CEA-709, BACnet, and Modbus Touch Panel 15", frameless glass front and capacitive touch, silver
LVIS-3ME15-G2	CEA-709, BACnet, and Modbus Touch Panel 15", frameless glass front and capacitive touch, black
LVIS-3ME15-G3	CEA-709, BACnet, and Modbus Touch Panel 15", frameless glass front and capacitive touch, white
LVIS-FRAME7	Mounting frame for 7"Touch Panels
LVIS-FRAME12	Mounting frame for 12.1"Touch Panels
LVIS-FRAME15	Mounting frame for 15" Touch Panels
L-TEMP1	External temperature sensor
LWLAN-800	Wireless LAN Interface IEEE 802.11bgn